

A Ralable Power Solution Provider

8-DZM-10

16V 10Ah(2hr) VRLA GEL BATTERY



Chilwee DZM Series VRLA Gel Battery is specially designed for motive power applications, i.e. electric bikes/scooters, electric tricycles, electric motocycles and other device require DC power source. The DZM Series adopts international leading technologies to ensure the batteries with features of long cycle life, large current discharge capability, high reliability and safety, and environmental-friendly.

FEATURES & BENEFITS

Non-Cadmium Design, Environment-friendly: Chilwee Battery has adopted internationally leading technology - Non-Cadmium container formation Production Process technology, which is in the leading position in the industry. It helps to save energy 28.5%, save water 90%, and non-discharge of waste water.

Super Long Mileage: Special active additives have been added in the positive plate to improve the consistency of the formated active material after formation. This has been obviously improved the battery's charge/discharge efficiency, and more power can be released during discharging. The mileage of each discharge is improved significantly.

Strong Motive Power: Super thin plate design is adopted to increase the area of electrochemical reaction, which enables the battery has excellent large current discharge ability. Adopting cast-welding process to reduce the battery's internal resistance, so the battery's charge/discharge efficiency is improved to enable battery with large power discharge capability.

Long Service Life: The Chilwee battery has excellent cycle life which can reach 600 cycles @ 80% DOD. The batteries are well grouped to improve the battery bank's consistency in order to improve the battery bank's service life.

Non-Spillable and High Safety: The battery container and lid are made of Enhanced ABS material and they are sealed by epoxy resin, so the battery is well sealed without any acid leakage issue. High accuracy safety valve has been applied to prevent battery bulging, and safety valve and acid filter are used for preventing sparks splashed into battery to ensure the safety use of battery.

High Reliability: Improved negative material prescription and increased micropoles structure at negative helps to improve a lot on charge/discharge performance at extreme temperature condition. Low water loss rate, high temperature resistance, and battery deformation resistance.

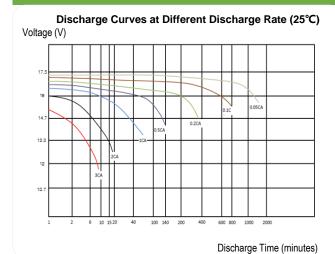
SPECIFICATION					
Nominal Voltage (V)		16V			
Open Circuit Voltage (V/Block)		17.4V - 17.9V			
Number of Cells (Per Block)		8 Cells			
2h rate (to 1.75V/Cell)	10Ah				
3h rate (to 1.75V/Cell)	11Ah				
5h rate (to 1.80V/Cell)	12Ah				
10h rate (to 1.80V/Cell)	12.5Ah				
20h rate (to 1.85V/Cell)	13Ah				
Nominal Weight (Kgs)		Approx. 4.9 Kgs			
Dimension (L X W X H, Total Height. mm)		(151mm±2) X (101mm±2) X (109mm±2), (110mm±2)			
Container Material		Enhanced ABS			
Float (V/Block)	18V - 18.4V				
Cycle (V/Block)	19.5V - 19.7V				
Maximum Discharge Current (A)		80A (5s)			
Maximum Charge Current (A)		1.8 A			
Working Temperature(°ℂ)		-20°C to 50°C			
		20°C to 30°C			
Storage Temperature(°C)		-20°C to 50°C			
	2h rate (to 1.75V/Cell) 3h rate (to 1.75V/Cell) 5h rate (to 1.80V/Cell) 10h rate (to 1.80V/Cell) 20h rate (to 1.85V/Cell) leight. mm) Float (V/Block) Cycle (V/Block)	2h rate (to 1.75V/Cell) 3h rate (to 1.75V/Cell) 5h rate (to 1.80V/Cell) 10h rate (to 1.80V/Cell) 20h rate (to 1.85V/Cell) leight. mm) (151mm:	17.4V - 17.9V 8 Cells 10Ah 10Ah 11Ah 11Ah 11Ah 11Ah 11Ah 11Ah 12.5Ah 12.5Ah 12.5Ah 12.5Ah 13Ah 1		

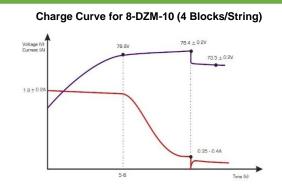


A Relable Power Solution Provider

8-DZM-10

16V 10Ah(2hr) VRLA GEL BATTERY

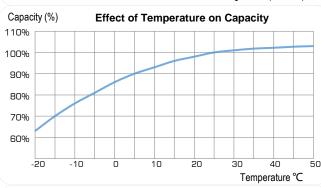


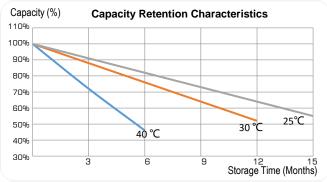


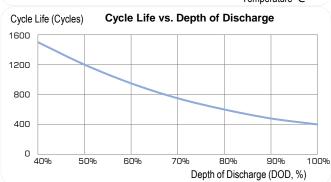
Phase 1: The Max. charge current is 1.8A, and the charge voltage is gradually risen up to 76.8V;

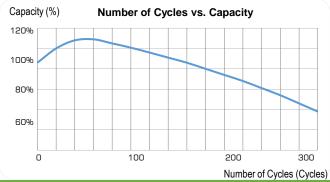
Phase 2: The charge voltage is gradually risen up to 78.4V+ 0.2V.When the charge current has dropped to 0.35A-0.4A,shifting to float charge.

Phase 3: The constant float charge voltage is 73.5V+ 0.2V.









RECOMMENDED SETTING PARAMETERS

Item 48V Battery Bank (3 Blocks) 64V Battery Bank (4 Blocks) Max. Charge Voltage (V) 58.5V-59.1V 78.1V-78.7V Float Charge Voltage (V) 54.7V-55.3V 73.2V-73.8V Charger Parameters Max. Charge Current (A) 1.6A-1.8A 1.6A-1.8A Shifting Current (A) 0.35A-0.40A 0.35A-0.40A Temperature Compensation Coefficient (mV/°C/Cell) 2.5~4.0mV/°C/Cell 2.5~4.0mV/°C/Cell Low-voltage Protection (V) 42V±0.5V 56V±0.5V Controller Parameters Limited Current (A) ≤15A ≤15A Turn-on Lock Current (A) ≤0.1A ≤0.1A				
Float Charge Voltage (V) 54.7V-55.3V 73.2V-73.8V	Item		48V Battery Bank (3 Blocks)	64V Battery Bank (4 Blocks)
Charger Parameters Max. Charge Current (A) 1.6A-1.8A 1.6A-1.8A Shifting Current (A) 0.35A-0.40A 0.35A-0.40A Temperature Compensation Coefficient (mV/°C/Cell) 2.5~4.0mV/°C/Cell 2.5~4.0mV/°C/Cell Low-voltage Protection (V) 42V±0.5V 56V±0.5V Controller Parameters Limited Current (A) ≤15A ≤15A	Charger Parameters	Max. Charge Voltage (V)	58.5V-59.1V	78.1V-78.7V
Shifting Current (A) 0.35A-0.40A 0.35A-0.40A Temperature Compensation Coefficient (mV/°C/Cell) Low-voltage Protection (V) 42V±0.5V Controller Parameters Limited Current (A) ≤15A 0.35A-0.40A 0.35A-0.40A 0.35A-0.40A 2.5~4.0mV/°C/Cell 2.5~4.0mV/°C/Cell 56V±0.5V ≤15A		Float Charge Voltage (V)	54.7V-55.3V	73.2V-73.8V
Temperature Compensation 2.5~4.0mV/°C/Cell 2.5~4.0mV/°C/Cell 2.5~4.0mV/°C/Cell Low-voltage Protection (V) 42V±0.5V 56V±0.5V Controller Parameters Limited Current (A) ≤15A ≤15A		Max. Charge Current (A)	1.6A-1.8A	1.6A-1.8A
Coefficient (mV/°C/Cell 2.5 \sim 4.0mV/°C/Cell 2		Shifting Current (A)	0.35A-0.40A	0.35A-0.40A
Controller Parameters Limited Current (A) ≤15A ≤15A			2.5~4.0mV/°C/Cell	2.5~4.0mV/°C/Cell
	Controller Parameters	Low-voltage Protection (V)	42V±0.5V	56V±0.5V
Turn-on Lock Current (A) ≤0.1A ≤0.1A		Limited Current (A)	≤15A	≤15A
		Turn-on Lock Current (A)	≤0.1A	≤0.1A
Average Current (A) ≤6A ≤6A	Electric Motor Setting	Average Current (A)	≤6A	≪6A
Electric Motor Power (W) Electric Motor Power (W) S250W		Electric Motor Power (W)	≤250W	≤350W

^{*} All the data and technical curves are for customer's reference only. This information is subject to change without any prior notice.

For More Information, please contact:

CHAOWEI POWER CO., LTD.

No. 12 Zhizhou Ave., Zhicheng New Industrial Park, Changxing County, Zhejiang Province, China. 313100
Tel: +86 572 6200283
Fax: +86 572 6054410
Web: www.cnchaowei.com
Email: info@chaowei.biz